ADDENDUM #4 TO THE SPECIFICATIONS AND CONTRACT DOCUMENTS

FOR

Camas TO4 Ultraviolet Disinfection Replacement City Project No. SWR25004

May 22,2025

IMPORTANT: This addendum must be signed and submitted with bid proposal.

TO ALL PLANHOLDERS:

The following changes, additions, deletions and/or clarifications are made a part of the contract documents and bid specifications for the construction of the *Camas TO4 Ultraviolet Disinfection Replacement*, City of Camas Project No. SWR25004 as fully and completely as if the same were set forth therein:

Part 1 - GENERAL

1.01 Scope

- A. This addendum forms a part of the Bidding and Contract Documents and modifies the Project Manual as described below.
- B. Within Specification Section 00 41 13 Bid Form, EJCDC C-410 the following document is <u>NOT</u> required as an attachment to a BID as listed in Article 2.01.C:
 - 1. Verification of Subcontractor Responsibility Criteria

A revised Bid Form is not being provided to Bidders. The Owner's Bid Opening checklist at the Bid Opening will reflect this change.

C.For the two Specification sections listed below the work description shall be removed and replaced:

- 1. Specification Section 00 52 13 Agreement, EJCDC C-520, Article 1.01
- 2. Specification Section 01 11 00 Summary of Work, Part 1.2.B

D.This Addendum consists of 3 pages. Attachments are as follows:

- 1. Drawing 011A-601 Equipment Building Architectural Schedules
 - i. Materials for Overhead Coiling Doors 104 and 108 are revised to ALUMINUM.

1.02 ACkNOWLEDGEMENT

A. All bidders are required to base their bid upon the information furnished in this Addendum and acknowledge receipt of this Addendum by signing and dating in the space provided in the Bid Form.

Part 2 - Project manual

2.01 Division 00 – procurement and contracting requirements

A.Section 00 51 13 – Agreement, EJCDC C-520

- 1. Article 1.01 Work
 - i. Description of Change: The description of the Work is removed and replaced with the following:

The Work includes, but is not limited to, installation of refurbished Owner-furnished centrifuge, Owner-furnished blowers, Owner-furnished UV equipment, septage screening equipment, grit handling equipment, backup generator, and HVAC improvements.

The Agreement issued to a successful Bidder will contain this revised description. A revised Agreement is not provided as part of this Addendum.

2.02 Division 01 – General requirements

A. Section 01 11 00 – Summary of Work

- 1. Part 1.2.B Location and Description of Work
 - i. Description of Change: The last sentence of Part 1.2.B is removed and replaced with the following:

The Work includes, but is not limited to, installation of refurbished Owner-furnished centrifuge, Owner-furnished blowers, Owner-furnished UV equipment, septage screening equipment, grit handling equipment, backup generator, and HVAC improvements.

The Conformed specifications issued to the Contractor will contain this revised description. A revised specification is not provided as part of this Addendum.

Part 3 - PROJECT Drawings

3.01 Drawing 011A-601 - Equipment Building Architectural Schedules A.Drawing is removed and replaced with the attached.

UPDATED SECTIONS

END ADDENDUM NO. 4

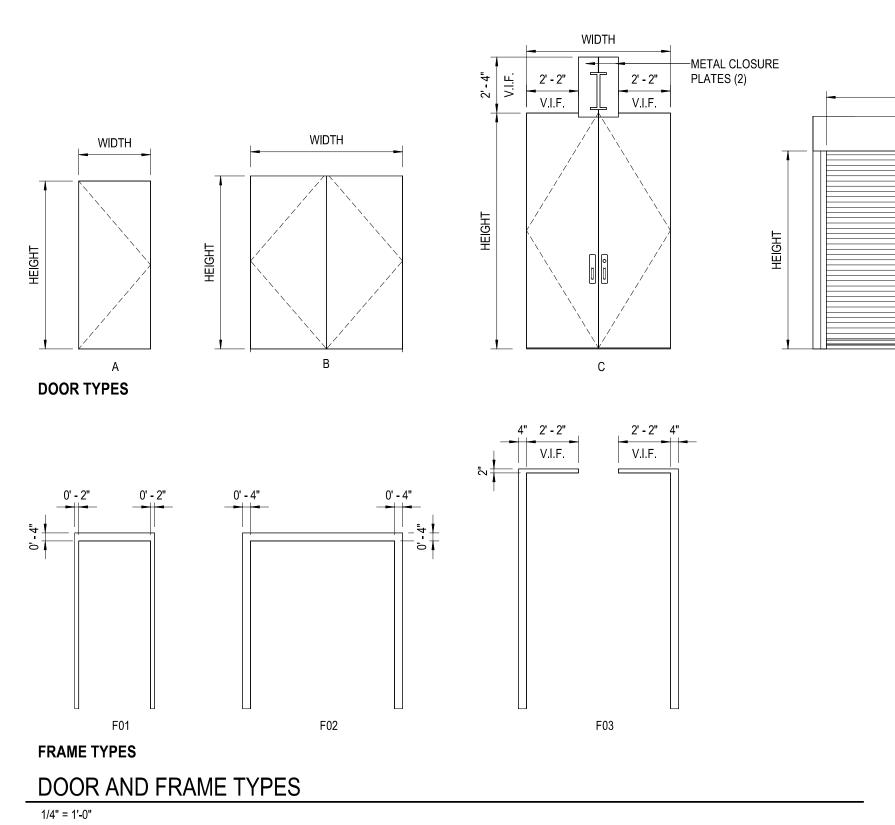
Receipt of this addendum is hereby acknowledged:

Authorized Signature


A 05/20/2025 ADDENDUM 4 03/2025 BID SLIBMITTAL	·
A 05/20/2025 ADDENDUM 4 03/2025 BID SUBMITTAL ISSUE DATE DESCRIPTION	

1

				7						6						5		
							OULE1	E SCHE	ND FRAME	- DOOR A	A-600s							
		DETAIL		FRAME				PANEL		P		DIMENSIONS		IDENTIFICATION				
NOTES	HARDWARE GROUP	FIRE D RATING	THRESHOLD	JAMB	HEAD	FINISH	MATERIAL	ТҮРЕ	GLAZING	FINISH	ATERIAL	TYPE	т	Н	Total	OPENING V W1 W2	ROOM NAME	DOOR NO.
	HW-1	NA		2/011A-602		PAINT	HM	F01	NA	PAINT	HM	A	0' - 1 3/4"	7' - 0"	3' - 0"	3' - 0"		100
	HW-2 HW-2	NA NA	3/011A-602 3/011A-602	9/011A-602 9/011A-602	1/011A-602 1/011A-602	PAINT PAINT	HM HM	F02	NA NA	PAINT PAINT	HM HM	B	0' - 1 3/4" 0' - 1 3/4"	7' - 0" 7' - 0"		3' - 0" 3' - 0' 3' - 0" 3' - 0'	ARY SLUDGE DEGRITTING ROOM BLOWER ROOM	101
PAINT MONORAIL BE	HW-3		3/011A-602	9/011A-602	1/011A-602	PAINT	HM	F03	NA	PAINT	HM	C	0' - 1 3/4"			3' - 0" 3' - 0'	CENTRIFUGE ROOM	103A
REPAINT MONORAIL B OVERHEAD COILING D	HW-3	NA	3/011A-602	9/011A-602 8/011A-602	1/011A-602 7/011A-602	PAINT PAINT	HM MET	F03	NA NA	PAINT PAINT		+ + + + + + + + + + + + + + + + + + + +	0' - 1 3/4" 0' - 0 3/4"	9' - 10" 7' - 4"	6' - 0'' 6' - 8''	3' - 0" 3' - 0'	CENTRIFUGE ROOM BIOFILTER FAN ROOM	103B 104
OVERHEAD COILING DO				8/011A-602		PAINT	MET		NA	PAINT	ALUM X		0' - 0 3/4"	7' - 4"	6' - 8"		GENERATOR ROOM	108




PROJECT MANAGER	A. STAPLES
DESIGN MANAGER	P. REYES
CIVIL	D. BRANDS
STRUCTURAL	A. FORTNER
PROCESS	P. REYES
MECHANICAL	K. SUTTON
ELECTRICAL	D. BEST
INSTRUMENTATION	D. BEST
PROJECT NUMBER	10371791





CITY OF CAMAS WWTP UV DISINFECTION IMPROVEMENTS

WIDTH



Α

EQUIPMENT BUILDING ARCHITECTURAL SCHEDULES

FILENAME

10371791-S 11 Equipment Building.rvt **SCALE** 1/4" = 1'-0"

SHEET 011A-601

D

С

В